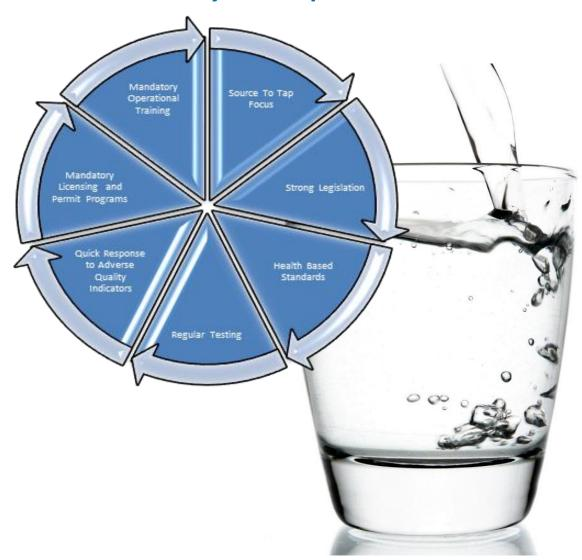
NORTH GLENGARRY NORD Qoturna's Callia I familland Quarter satingua da l'Octavia		The Township of North Glengarry Drinking Water Quality Management System	
Document Title: DWQMS Operational Plan 2.0		Document Number: QMS SYS-OP PLAN	
		Revision Number: v8	
Authorized By: Angela Cullen	Issued Date: October 23, 2009	Revised Date: November 24, 2022	

DWQMS Multi-System Operational Plan 2.0



The Township of North Glengarry Water Works Department www.northglengarry.ca



Document Title: DWQMS Operational Plan 2.0

Document Number: QMS SYS-OP PLAN

Table of Contents

1.	Quality Management System	3
2.	QMS System Policy	5
3.	Commitment and Endorsement	6
4.	QMS Representative	7
5.	Document and Records Control	8
6.	Drinking Water System	9
7.	Risk Assessment	. 26
8.	Risk Assessment Outcomes	. 27
9.	Organizational Structure, Roles, Responsibilities and Authorities	. 30
10.	Competencies	. 38
11.	Personnel Coverage	. 41
12.	Communications	. 43
13.	Essential Supplies and Services	. 44
14.	Review and Provision of Infrastructure	. 45
15.	Infrastructure Maintenance, Rehabilitation and Renewal	. 46
16.	Sampling, Testing and Monitoring	. 48
17.	Measurement and Recording Equipment Calibration and Maintenance	. 49
18.	Emergency Management	. 50
19.	Internal Audits	. 51
20.	Management Review	. 52
21.	Continual Improvement	. 53
List	of Appendices	. 55

Document Number: QMS SYS-OP PLAN

Document Title: DWQMS Operational Plan 2.0

1. Quality Management System

In response the system wide contamination and public health impacts that occurred in Walkerton Ontario in 2000, a public inquiry was performed to examine how and why these events took place, who was responsible and how to prevent similar events from re-occurring in the future. As a part of the Walkerton Inquiry one of the many recommendations was to implement a quality management approach to the production of drinking water. By implementing this approach, drinking water systems will achieve consistent and good management strategies/practices, protect public health, utilize multibarrier treatment tactics, and preform preventative risk management rather than reactive risk management.

A such the Township of North Glengarry has developed this Operational Plan in response to the requirements of the Ministry of the Environment Municipal Drinking Water Licensing Program and the Drinking Water Quality Management Standard.

This manual, along with the procedures and other documents to which it refers, forms the basis of North Glengarry's Drinking Water Quality Management System. Where appropriate, this Operational Plan and its associated procedures make explicitly clear those areas where facility-specific information is being provided.

The scope of the operations covered by this Plan includes the following operational subsystems:

- 1. The Alexandria Drinking Water System
 - Alexandria Water Treatment Plant
 - Alexandria Distribution System and Water Tower
 - The Alexandria-Maxville Transmission Main and Booster System
 - Maxville Water Tower and Distribution System
- 2. The Glen Robertson Drinking Water System
 - Glen Robertson Water Treatment Plant
 - Glen Robertson Distribution System

Even though the facilities listed above are distinct operational subsystems as defined by the DWQMS, the Township of North Glengarry has included these facilities in a single Plan because they share common:

- Ownership
- Chief Administrative Officer
- Operations Management
- Operations Staff

Uncontrolled when printed Page 3 of 56

Throughout this plan various acronyms will be used to identify various elements or groups, listed below are these acronyms and the associated definitions.

CAP: contingency action plan

Distribution: network of piping, fittings, valves and hydrants used to distribute potable drinking water from the treatment plants to residences or to flushing water from the system for quality purposes or for sale.

DWQMS: Drinking Water Quality Management System

DWWP: Drinking Water Works Permit

MDWL: Municipal Drinking Water License
MDWP: Municipal Drinking Water Permit

MOE: previously Ministry of the Environment and Climate Control, now referred to as the Ministry of the Environment, Conservation and Parks.

OIC: Operator in Charge
OIT: Operator in Training

QMS: Quality Management System

SCADA: Supervisory Control and Data Acquisition is a computer system, composed of various hardware and software components, used to monitor, operate, and store historical data.

SDWA: Safe Drinking Water Act

SOP: Standard Operating Procedure

The Standard: Drinking Water Quality Management Standard

WTP: Water Treatment Plant

Uncontrolled when printed Page 4 of 56

2. QMS System Policy

The following policy was created was implemented in October 2009 and is recognized by the Township of North Glengarry as being an important foundational element of its Quality Management System (QMS). It will be communicated to the Owner (represented by the Mayor and Council of North Glengarry), operating authority personnel, goods and services providers and the public according to the QMS Communications Procedure (QMS SYS-P9) found in the Appendices of this document.

The managers and staff who are directly involved in the production and distribution of drinking water must be committed to and share in the responsibility for implementing, maintain and contribution to the continual improvement of the QMS in order to ensure its currency.

Drinking Water Quality Management System Policy

The Township of North Glengarry is committed to:

- Providing a safe and reliable supply of drinking water to all consumers,
- Meeting and striving to exceed regulatory requirements during the production and distribution of drinking water,
- Acting quickly to mitigate and resolve water quality issues as they arise from time to time,
- ▶ Maintaining and striving to continually improve the QMS as a whole
- ► Ensuring open communications through various levels from the consumer to the owner concerning matters of drinking water quality.

Uncontrolled when printed Page 5 of 56

3. Commitment and Endorsement

The Township of North Glengarry, as the system owner, supports the development, the implementation, and the continual improvement of the Drinking Water Quality Management System (DWQMS) through all municipally operated water treatment and distribution systems within the township boundaries, as documented within this plan.

Endorsement of this plan acknowledges the roles and responsibilities of each individual and or group within the system, as described in section 9. The owner and operating authority acknowledges and accepts these duties through re-endorsement by ratification of the by-law, as described in the QMS Commitment and Endorsement Procedure (QMS SYS-P13), found in Appendix A13. Endorsement is demonstrated through the completion of the QMS Commitment and Endorsement Sign-Off form (QMS SYS-E1), which can be located in Appendix G1.

The support of the QMS system also ensures a commitment by the owner, top management and the operating authority to ensure communication and the provision of sufficient resources to maintain and continually improve the DWQMS and the associated works going forward. As a part of these responsibilities Top Management will appoint a designated Quality Management System Representative for administrative purposes.

Uncontrolled when printed Page 6 of 56

4. QMS Representative

QMS Representative must be appointed by the Top Management within the Township of North Glengarry. This position must adhere to the duties and responsibilities listed in the endorsement and under section 9 of the operational plan, the representative must acknowledge that this role also requires:

- Familiarity with the drinking-water system of the Township of North Glengarry,
- Having knowledge of best practices for drinking-water systems,
- Having a thorough understanding of the DWQMS,
- Demonstrate understanding of the importance of management commitment,
- Familiarity with audit principles and the ability to demonstrate to an auditor that the DWQMS requirements have been met,
- Familiarity with applicable legislative and regulatory requirements, and
- Understanding the importance of developing and maintaining good, open communication with Top Management.

Top Management, as defined within the Township of North Glengarry, has currently appointed, and authorized the Water Works Compliance Coordinator, Angela Cullen, as the QMS Representative. It is noted that these two positions are independent of each other and in the event of staff change or organizational restructuring, the Top Management must re-evaluate the appropriate staff to determine the personnel best suited for this position and re-appoint as required.

Uncontrolled when printed Page 7 of 56

5. Document and Records Control

The Township of North Glengarry recognizes effective document and records control as being a key element in the successful implementation and maintenance of its drinking water quality management system. With this in mind, comprehensive procedures for control of both documents (QMS SYS-P1) and records (QMS SYS-P2) have been developed and are included in the Appendix A of this document.

The acknowledged benefits of the implementation of these procedures include:

- The integrity of the information contained in the Operational Plan is ensured.
- Training of new personnel is facilitated.
- Procedures are consistent in content, format, and currency, and are more likely to be correctly followed.
- The most up-to-date versions of documents are easily retrievable by the people who need them.
- Conformance audits and compliance inspections are facilitated.
- Due diligence is demonstrated.
- Owner and consumer confidence are promoted.
- Internal and external communications are facilitated.
- Decision making is made more focused and consistent.

Over time, the QMS Operational Plan and its associated procedures will change. Recognizing this, the QMS Representative will ensure that training of existing personnel and new hires includes these fundamental instructions to staff with respect to document control:

- Documents can be changed by following the appropriate process, but records cannot
- Always check that the version of the document you are using is the most current
- Always communicate changes that affect your drinking water system to the QMS Representative to ensure QMS currency and affect documentation can be changed in a timely fashion as required.

Document: devices used to record activities and has the ability to be changed; including a sound recording, video tape, film, photograph, chart, graph, map, plan, survey, book of account, and information recorded or stored by means of any device.

Record: a completed document stating results achieved or providing proof of activities performed, that cannot be changed or manipulated.

Uncontrolled when printed Page 8 of 56

6. Drinking Water System

As introduced earlier in this Operational Plan, the portfolio of drinking water assets owned and operated by the Township of North Glengarry and applicable under the Municipal Drinking Water Licensing Program includes four distinct operational subsystems:

- 1. The Alexandria Drinking Water System
 - The Alexandria Distribution System and Water Tower
 - The Alexandria-Maxville Transmission Main and Booster Station
 - The Maxville Water Tower and Distribution
- 2. The Glen Robertson Drinking Water System
 - Glen Robertson Water Treatment Plant
 - Glen Robertson Distribution System

6.1 The Alexandria Drinking Water System Overview

Drinking Water System Number	220001030
Drinking Water System Category	Large Municipal Residential
Drinking Water System Owner	The Corporation of the Township of North Glengarry
Drinking Water System Operating Authority	North Glengarry Water Works Department
Raw water source:	Mill Pond
Facility description:	Surface Water Supply/Conventional Treatment
Service area:	Alexandria, ON
Service population:	3,500
In-service date:	1952
Permit to Take Water	2285-CEDRDN Issued: 16-Mar-2022 Expiry: 14-May-2032
Drinking Water Works Permit	181-201-4 Issued: 16-Mar-2021
Municipal Drinking Water License	181-101-3 Issued: 16-Mar-2021 Expiry: 16-Mar-2026

The Alexandria Drinking Water System is comprised of a Class 3 Water Treatment Facility and a Class 2 Distribution System. The current rated capacity of the water treatment facility is 8,014m3/day, however the PTTW only allows for a maximum daily flow of 5,616m3/day.

The source water is drawn from the Mill Pond, a manmade lake where the original source is ground water from Loch Garry. Water flows through dam systems, other small lake systems and rivers upstream prior to entering the pond. The surrounding land masses are primarily residential, agricultural or wetland/forest areas. The raw water source is a poor source, with high organic loading, varying turbidity

Uncontrolled when printed Page 9 of 56

Document Title: DWQMS Operational Plan 2.0

Document Number: QMS SYS-OP PLAN

levels, high colour and fluctuating temperatures. Bacteriological sampling has indicated low to moderate total coliform and e. coli counts throughout the year with observed spikes during the summer and fall, attributed to increased water temperatures and increase biological activity.

The water treatment process includes a multi-step treatment course which helps to ensure a multibarrier approach is applied to water production, with each step removing organic or pathogenic components, thereby aiding in attaining regulatory compliance and promoting increased public health protection. The following processes make-up the multi-step treatment courses



6.1.1 Description of Raw Water Source

The plant draws water from the Alexandria Mill Pond, which is supplied by the Garry River System. The Mill Pond is a relatively shallow water body, less than 3m in depth, whose water levels can fluctuate up to 0.6m. The water levels are mainly controlled by a dam located on the northeast outlet, operated by the Raisin River Conservation Authority. The source water is a combination of runoff and groundwater discharge (spring), in which the raw water temperatures will fluctuate from near freezing in winter to near 30°C in summer months. Turbidity, colour and bacteria counts in the raw water will also vary greatly depending on time of year and seasonal conditions. Typically, during the winter months after ice cover has developed, manganese levels begin to rise and have become problematic.

Raw Water Characteristics						
Year	2020		2021		2022	
Parameter	Average	Range	Average	Range	Average	Range
Temperature (°C)	11.8	0.1 - 27.9	13.1	1.5 - 26.9	14.4	2.0 - 27.2
рН	7.40	7.01 - 8.11	7.15	6.54 - 7.95	7.13	6.47 - 8.63
Colour (FTU)	64	6 - 250	57	4 - 120	53	2 - 113
Turbidity (NTU)	2.14	0.35 - 21.30	1.66	0.49 - 4.71	1.25	0.43 - 3.46
Manganese (mg/L)	0.06	0.01 - 0.05	0.05	0.01 - 0.22	0.04	0.00 - 0.20
Total Coliform (cfu/100mL)	20.5	0 - 53	45.0	0 - 680	67	6 - 360
E. Coli (cfu/100mL)	6.9	0 - 38	14.4	0 - 200	6.7	0 - 28

6.1.2 Treatment Process Description

Intake

The raw water intake works consists of the intake structure located in the Alexandria Mill Pond approximately 425m southwest of the water treatment plant, positioned just after river confluence area. The intake crib is screened with hemlock boards to create an effective screen opening and the intake pipe transports the raw water from the Mill Pond to the raw well.

Low Lift Chamber (Raw Well)

The raw water is conveyed by gravity through the intake pipe into the raw well/low lift chamber, due to this fact, the level in the raw well fluctuates with the level in the Mill Pond. The water level is monitored

Uncontrolled when printed Page 10 of 56 with an ultrasonic level transmitter, that is wired into the SCADA system and alarms are in place in the event that the levels drop significantly.

The chamber is separated into 2 sections by coarse screens, the raw well and the low lift chamber. Operational staff monitors debris build up on the screens and in the well, and clean as required. The raw well houses a mud pump which is used to remove sludge or debris build up from the bottom of the well. The low lift chamber houses low lift 2 pumps that move the water up to the flocculation tanks.

Manganese Control

Potassium permanganate is periodically dosed in the raw well during winter months to treat increased raw manganese levels. The chemical is transferred from the holding tank to the injection system via 2 dosing pumps, which are connected to the SCADA system for alarm and operational purposes. The dosage rate is based on the treated manganese levels and adjusted by operational staff as required. The pumps run as lead and lag, with a monthly maintenance rotation but do have automated switch over capability in the event of a pump failure.

Taste and Odour Control

Historically the taste and odour issues were treated by powder activated carbon, but the process was removed during the 2020 WTP upgrades. The filters were upgraded to contain granular activated carbon, which is now used to eliminate the taste and odour issues that may arise from time to time. The filter media is tested periodically to check the GAC saturation to verify media lifespan and treatment viability.

Coagulation

The coagulant is stored in 2 tanks which can hold up to a maximum of 32m³, with a maximum capacity of 23m³ in tank 1 and 9m³ in tank 2. The coagulant is transferred to the injection point just before the inline static mixer via 2 dosing pumps. The pumps are connected into the SCADA system and dosing is paced to raw water flows. Dosing rates for these pumps change dependant on time of year, water temperature, colour, pH, and plant performance/observations. The pumps run as lead and lag, with a regular maintenance rotation but do have automated switch over capability in the event of a pump failure. An alarm will be initiated through the SCADA system.

After the static mixer water is then directed through a Magmeter and past an automated flow control valve and into the flocculation tanks. The valve is a 12" electronic butterfly valve that will modulate open or closed dependant on the water demand, which is based off the flocculation tank levels. As the water level in the flocculation tank drops the raw water valve will modulate open to supply more water. The modulation of this valve is controlled through the SCADA system and alarms are in place in the event of a malfunction. Manual operation of the valve can be performed if necessary.

A polymer is also used to help enhance the coagulation process and is injected into the piping as the water enters the first flocculation chamber. It is batched on-site in a 500L tank and transferred into a 3000L holding tank. Once the chemical is mixed it will begin to deteriorate after approximately 48hrs-72hrs, so over batching chemical is not recommended. The polymer is transferred via 2 dosing pumps from the holding tank to the injection system. The pumps are connected to the SCADA system and are paced to the raw flows. Dosing rates for these pumps change dependant on time of year, water temperature, and plant performance / observations. The pumps run as lead and lag, with a regular maintenance rotation but do have automated switch over capability in the event of a pump failure. An alarm will be initiated through the SCADA system.

Uncontrolled when printed Page 11 of 56

Flocculation

The coagulated water is pumped into the flocculation tanks and from this point the water utilizes gravity to flow to the following processes. In 2019-2020 the flocculation process was expanded from 2 tanks to 4 tanks to inhibit process short circuiting under higher flow demands created through the expansion for the Maxville water project. The flocculation process takes place in four concrete chambers, which operate in series. The tanks are separated by valves or concrete walls and utilized piping or precast openings to allow water to flow from one tank to the next. Isolation of tanks is provided through valves and redundancy piping. Each tank contains a variable speed agitator, that can be adjusted as required in order to obtain optimum flocculation.

The water level in the flocculation tanks is monitored at the end of the second tank by an ultrasonic level transmitter. The unit is connected to the SCADA system and alarms are in place to prevent adverse conditions. The normal operational level in the flocculation is between 4.75mm – 4.65mm but can fluctuate slightly outside of this range prior to any alarm.

Sedimentation

The flocculated water then travels by gravity from the second flocculation tank into a common conduit. All 4 basins operate in parallel; each basin contains a baffle wall made of cedar, conventional tube settlers, and a sludge removal system. Each basin is 2.7m deep and the baffle wall is located 4.7m from the inlet. The walls at the base of the basins are sloped at a 60° in order to direct sludge collection system. The water flows through the basins and is then directed into a common header that feeds the filtration process. The normal retention time in the basins can range from 2hrs to 4hrs dependant on water flows.

In the bottom of each basins a sludge removal system is in place which utilizes head pressure to remove sludge from the bottom of the basin, sending it to the sludge tank. The sludge removal system works based on the SCADA program setup, once the setpoint is reached, sludge valve will open, and the suction carriage will travel along the track on bottom of the basin removing sludge. Basins are also manually drained, as required, to completing maintenance checks and inspections. It should be noted the sludge level should not be allowed to reach the bottom of the baffle wall, as this will severely impact the sedimentation process.

Filtration

Water flows from the common header conduit at the end of sedimentation to the filters by gravitation force. Filtration is provided by 4 filters which all run in parallel. In 2019-2020 all filters were upgraded, with each filter containing a layer of granular activated carbon followed by sand. The under-drain system in each filter was also replaced at this time with low profile underdrain. Each filter is capable of filtering 2003m³ per day. The water flows through in influent valve into the channels falling over onto the media below. The water flows down through the media by gravity and is then enters into the under-drain system, which brings the filtered water into a common header pipe. The flow at which the water exits the filters is determined by the filter effluent valve setting. The SCADA system has an adjustable set filter rate, the effluent valves will modulate until the desired flow rate is achieved. All filters are equipped with automatic and manual backwash system, including a surface wash system, which was upgraded in 2019-2020 to include VFD for better flow control and operations.

The set points in the SCADA system are all normal operating targets; however, they can be changed as needed. If limits are exceeded an alarm will be displayed in the SCADA system, an audible alarm will sound on-site, and the on-call operator will be advised through contact from the security system.

Uncontrolled when printed Page 12 of 56

Plant Start-Up and Shut Down

The high lift pumps will be directed to run or not run based on adjustable set points within the SCADA System. These set points are based on the water level in the elevated storage and through various operational programs. Program set points are adjustable or the plant can be run manually as needed.

Plant Start-Up

The duty high lift pumps will start once the set point has been achieved and run at an output flow rate of OL/s to 93L/s. The lag high lift pump will start if the demand is beyond the capabilities of a single pump (approximately 75L/s). The pumps are alternated as part of the regular maintenance practices to ensure operation and redundancy. As the clear well level drops the water treatment processes will be triggered to commence and replenish the treated water levels.

Plant Shut Down

The duty high lift pump will stop, when the elevated storage tank level has achieved the set level in the SCADA; which the operators can adjust as required. The clearwell level will continue increase until the set point has been achieved. At which point the raw water flow valve (V-240) will shut ceasing the water flow through the flocculation, sedimentation, and filtration processes. This cessation will also shut down the associated chemical feed systems, as these processes pace to flow dosing.

Filter Backwash

The filtration system is equipped with an automatic filter backwash system; however manual backwashes can also be initiated if needed. The automated system consists of 2 backwash pumps, a surface wash system and a wastewater drainage system. The filters are set to automatically backwash if the loss of head exceeds the limit set point; if the filtration hours exceed the limit set point; or if the turbidity increases over the limit set point.

When a filter is backwashed the filter, influent valve is shut. The remaining water is then filtered to the clear well until the water level is below the overflow trough. At this point, the effluent valve closes, and the surface wash begins and directs pressurized treated water to scour the top portion of the filter media. After a timed surface wash, one of the backwash pumps will start - forcing treated water up through the filter media into the overflow trough and finally into the drain.

The wastewater leaves the filter through the drain and is directed through piping to the sludge holding tank. The sludge holding tank is equipped with a supernatant overflow pipe which drains into the sanitary sewer. Sludge levels are monitored and if a build-up is noted, operators will schedule a shut down for cleaning.

The auto sequence can be adjusted as required to elongate or minimize each step. Alarms are also in place throughout the sequence and water level sensor is located in each filter to help prevent overflows.

Monitoring Filter Effluent

There are 4 on-line turbidity meters that continuously monitor the filter effluent from each filter. The turbidity is then recorded electronically on the SCADA system. These meters are also connected to the alarm system and if the turbidity reading is above 0.300ntu for 10 mins or 0.700ntu, for 5 mins, an alarm will be triggered, and the on-call operator will be notified. There is also a program where if the turbidity increases to 0.900ntu the filter will automatically shut down triggering a water quality alarm and the on-call operator will be notified.

Uncontrolled when printed Page 13 of 56

Disinfection

The disinfection system uses chlorine gas which is injected into the header pipe prior to entering the clear well. See process flow chart in this section for exact locations. Chlorine gas is supplied in 68 kgs cylinders, which are stored in the chlorine room. 4 cylinders each are hooked to the regulators, with 2 cylinders in service and 2 cylinders in stand-by mode. Automatic switchover from in service cylinders to the stand-by cylinders happens when tanks are empty.

The chlorination system has 3 duty chlorinators equipped with 2 vacuum regulators and injectors to draw chlorine into solution. The regulator is fail-safe and releases chlorine under vacuum only to the supply line. In the event of vacuum loss an alarm will sound.

Chlorine residuals are monitored by on-line analyzers at various point during the disinfection process and samples can be tested and/or verified at the individual analyzer or in the lab area at the specific sample taps provided. Analyzer locations include after chlorine injection, after clear well disinfection and after chloramination. All analyzers are tied into the SCADA System for monitoring, recording and alarm conditions. If alarm set points are exceeded an alarm will be displayed in the SCADA system, an audible alarm will sound on-site, and the on-call operator will be advised through contact from the security system.

Clear Wells and High Lift Pumping

The clearwell is divided into 4 separate clearwells with a total area of 239.92 m², clearwell 1- 145.68m², clearwell 2- 28.12m², clearwell 3- 28.88m², clearwell 4- 37.24m². The clearwells are interconnected using pipes and valves. Isolation of the wells for cleaning or inspection is possible by operation of specific valves. Access hatches are located only in wells #1 and #4.

As the water leaves the filters it is directed into a header pipe which transports the water past injection points for chlorine and phosphate. After injection the water will be directed to clearwell #4, where it travels through all four clearwells and then towards two high lift pumps, located in clearwell #1. The treated water is pumped into piping, which is equipped with a Magmeter, ammonia injection points and sample line leading back to two chlorine analyzers. This water is directed to the distribution system and towards the water tower. The distribution pressure is based in the water level elevation in the water tower or the pressure from the distribution pumps while in service.

Another high lift pump is located in clearwell *4; however, this pump can only to be run in emergency situations after contact with Ministry of Health and Long-Term Care or after a 75min retention time has been met. It cannot automatically start, operators must manually transfer the controls over to this pump prior to use. A 150mm re-circulation line was installed in 2019-2020 for maintenance purposes.

Chloramination

After the disinfection process has been completed, and prior to the water entering into the distribution, ammonia sulphate is added to create chloramines, via 2 dosing pumps. Dosing rates for these pumps are set through the SCADA system monochloramine program and utilize the chlorine residual after disinfection and treated flow rates as inputs. The optimum dosage is 5:1 chlorine to ammonia, however operators may adjust the ratio dependent on routine testing for monochloramine or free ammonia levels present in treated water, in order to try to optimize process.

Uncontrolled when printed Page 14 of 56

The pumps run as lead and lag, with a regular maintenance rotation but do have automated switch over capability in the event of a pump failure. An alarm will be initiated through the SCADA system.

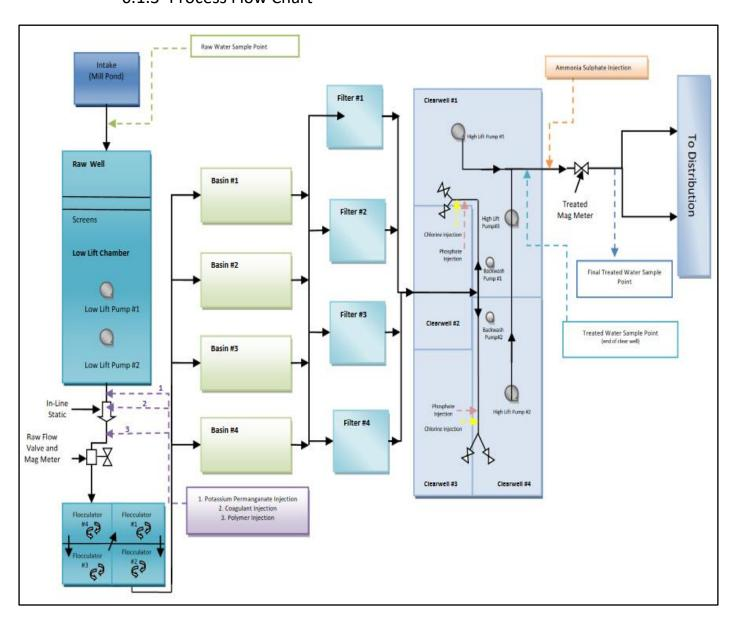
Corrosion Control

Corrosion control in the distribution is achieved by adding a zinc phosphate solution. The phosphate is shipped in 1000L tote bins which is then transferred to 200L tanks. The phosphate is fed and regulated to the clear well via a dosing pump.

Emergency Power

Emergency power is supplied by a 175kW genset with automatic transfer switchover in case of a power failure. Routine internal and external maintenance is completed to ensure operation.

6.1.3 Process Flow Chart



Uncontrolled when printed Page 15 of 56

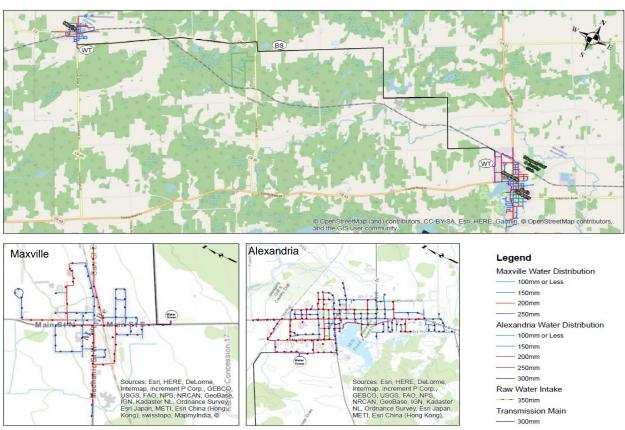
Document Title: DWQMS Operational Plan 2.0

Document Number: QMS SYS-OP PLAN

6.1.4 Distribution System Key Elements

The distribution network consists of three major components the Alexandria distribution system, the Maxville Transmission Main/Booster Station and The Maxville Distribution System. All components are owned by the Township of North Glengarry and operated by the Water Works Department. The Alexandria distribution system piping was initially installed in 1950's and expanded throughout the years until current day. The elevated storage tower within the Alexandria distribution system was constructed by Landmark and commissioned in 2011. The Maxville transmission main and booster station was engineered through EVB engineering and constructed from 2018 to 2019 by Malyon Excavation Ltd on behalf of the Township of North Glengarry under the Maxville Water Project. This system was placed into service in late 2019. The Maxville elevated tower and distribution system was constructed in 2017-2018 by Clarence MacDonald Excavation Ltd, also under the Maxville Water Project and was placed into service in late 2019.

6.1.4.1 Alexandria Distribution System Schematic



6.1.4.2 Alexandria Water Piping and Water Tower

The distribution system is found wholly within the town limits of Alexandria and is composed of 28.2kms of water mains of varying sizes, from 19mm to 250mm in diameter, and is a mix of various materials including cast iron, ductile iron, asbestos cement, carbon steel and polyvinyl chloride. There are approximately 315 valves and 145 fire hydrants located within the distribution system. The valves are exercised, and the hydrants are flushed annually as a part of a planned maintenance programs.

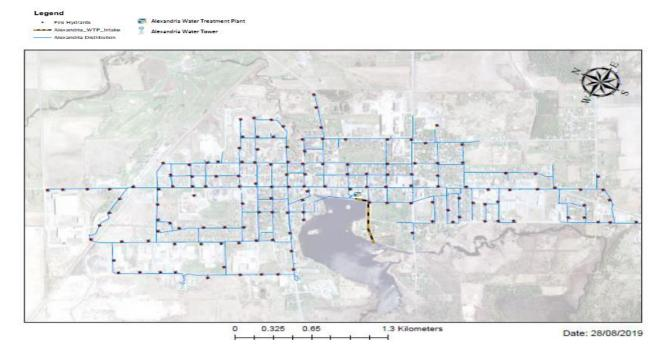
Uncontrolled when printed Page 16 of 56

Document Title: DWQMS Operational Plan 2.0

Document Number: QMS SYS-OP PLAN

The elevated storage tank is located approximately 1,200m northwest of the water treatment plant, is 12.2m in diameter and 33.5m high and has a capacity of 3,916m³. It is continuously monitored through the water treatment plant SCADA system and used to control pressure, store water, and supply the distribution system as required. The tower is also equipped with monitoring equipment for free and total chlorine.

6.1.4.3 Alexandria Water Piping and Water Tower Schematic



6.1.4.4 Alexandria-Maxville Transmission Main and Booster Station

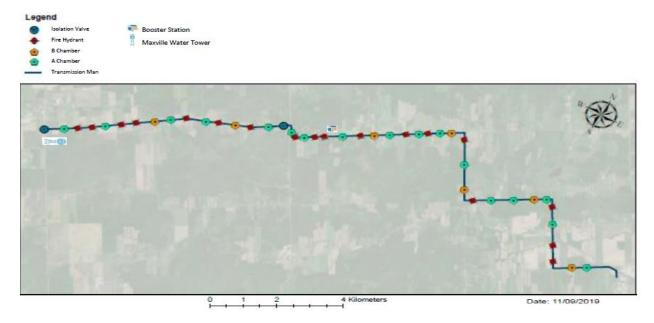
The transmission main consists of 20.43kms of 300mm polyvinyl chloride pipe that connects the Alexandria Drinking Water System from Industrial Blvd to the Maxville Water Booster Station, and from the Maxville Water Booster Station to the Village of Maxville, following the path of these roads: Unopened Road Right-of-Way, Auld McMillian Road, Concession Road 5, Dornie Road, Concession Road 6, County Road 30, County Road 22, and County Road 20. Installed throughout the transmission line there are 12 isolation valves; 32 air relief valves, and 17 fire hydrants, installed at the highest elevation points or low-pressure points as required. All hydrants will be flushed, and all isolation valves are to be operated annually as part of planned maintenance programs.

The Booster station houses monitoring equipment (including SCADA), various pumps, VFDs and chemical storage for re-chloramination. The station is rated for 60L/s, with each pump capable of supplying 30L/s. As the piping enters the building, a sample line is directed to a mono-chloramine analyzer and a chlorine analyzer, which monitors the influent water residuals to add in operational adjustment. After chemical dosing of ammonia sulphate and sodium hypochlorite and a second sample line is directed to a chorine analyzer for monitoring purposes. The water is then directed through 2 pumps, which will provide the pumping pressure required for the water to be pumped from the station and into the tower

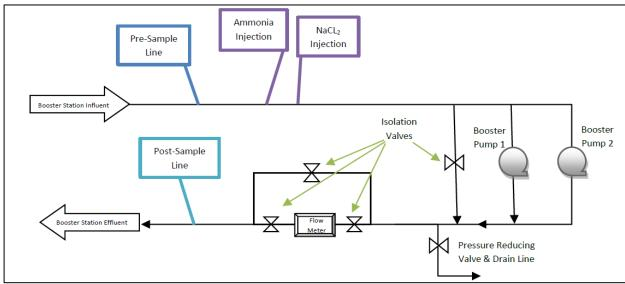
Uncontrolled when printed Page 17 of 56

located in Maxville. These pumps run on demand and fill the tower based on set points in the SCADA system. After the pumps the water is directed through a Magmeter and prior to the building exit, and another sample line is installed for verification of free and total chlorine. A generator is also on-site for backup power in the event of a power outage.

6.1.4.5 Alexandria-Maxville Water Transmission Main and Booster Station Schematic



6.1.4.6 Booster Station Process Flow Chart



6.1.4.7 Maxville Water Tower and Water Piping

Water is pumped from the booster station directly into the elevated tower, from which water is supplied to the village of Maxville. There are no service connection on the

Uncontrolled when printed Page 18 of 56

Document Title: DWQMS Operational Plan 2.0

Document Number: QMS SYS-OP PLAN

transmission main prior to the booster station or the Maxville Water Tower, due to residual degradation and residual boosting. The elevated storage tank is located approximately 8.5kms northwest of the booster station; and has a capacity of 1500m³. It is continuously monitored through the water treatment plant SCADA system and is used to control pressure, store water, and supply the distribution system as required. The tower is also equipped with monitoring equipment for free and total chlorine.

The distribution system was installed over 2018 and 2019 and is composed of 10.2kms of PVC pipe, 193 valves and 82 hydrants utilized for flushing, fire flows and/or maintenance. The system also has 3 yard hydrants for water access by municipal staff, located at the manor pumping station, main pumping station and at the St George Park. The valves are exercised, and the hydrants are flushed annually as a part of a planned routine maintenance program.

Maxville Distribution System Legend Fire Hydrants PIPE_SIZE 19; 25; 38; 50 150 200 250

6.1.4.8 Maxville Water Tower and Distribution System Schematic

6.1.5 Critical Upstream or Downstream Processes

The Alexandria Drinking Water system was connected to the Maxville Drinking Water System via the transmission main in 2019 and is the only water source supply for Maxville system. The connection is located at the corner of Industrial Blvd and Leroux St.

6.1.6 Operational Challenges and Potential Threats

The Mill Pond is operated as a part of a dam system and as such the conservation authority control the pond levels, as such during periods of low flows, the lake water can stagnate increasing potential for taste and odour problems. Historically levels have been sufficient for intake purposes, but any changes up stream could take up to 8 hours to see full effects in the Mill Pond. The Township maintains communication with the RRCA in the event of observed irregularities.

Due to an increase in aquatic plant growth and algal blooms, the Township acquired a weed harvester that operates in the mill pond periodically after June 15. Although there has not been observed impacts

Uncontrolled when printed Page 19 of 56 to date, this has the potential to increase organic loading on the treatment process. Periodic monitoring during summer months for microcystin has also been implemented to identify and prevent possible treatment issues caused by specific algal blooms. Mill Pond has no history of blue-green algae blooms.

Mill Pond has seen an increase in recreational usage since the aquatic plant cutting, creating the potential for accidental contamination. Observed recreational usages are swimming, fishing (summer/winter), and boating. Although the Township has imposed a limit on the boat motor size, no enforcement of this limit has been observed to date.

Currently there is only one raw water intake for the WTP, with limited information on location mapping. Without redundancy any damage, inspection or maintenance will require the treatment system to shut down and relying on storage for system supply.

The raw water intake is located approximately 2m from shore and is located just upstream from the lake's influent river source. As the lake is shallow, when water temperatures increase above 15°C, the source is susceptible to taste and odour conditions.

When the Mill Pond is under ice cover, the manganese levels will increase to a point that requires treatment. Operational staff will monitor the raw and treated levels and adjust treatment as required.

With increased temperatures, chlorine residual degradation in the water tower has been noted due to the lack of proper internal mixing. As such mixing systems were installed in both water towers in 2020 and operators will operate the HLP and Tower to try to optimize filling to tower with increased residuals. Periodic flushing will also be performed as required in lower flow areas to ensure residual and water turn over.

Uncontrolled when printed Page 20 of 56

6.2 The Glen Robertson Drinking Water System

Drinking Water System Number	220008408
Drinking Water System Category	Small Municipal Residential
Drinking Water System Owner	The Corporation of the Township of North Glengarry
Drinking Water System Operating Authority	North Glengarry Water Works Department
Raw water source:	Well
Facility description:	GUDI Groundwater
Service area:	Glen Robertson, ON
Service population:	100
In-service date:	1983
Permit to Take Water	3330-9UNQ2Q Issued: 18-Dec-2014 Expiry: 16-Mar-2025
Drinking Water Works Permit	181-201-3 Issued: 16-Mar-2021
Municipal Drinking Water License	181-101-3 Issued: 16-Mar-2021 Expiry: 16-Mar-2026

The Glen Robertson Drinking Water System is classified of a Class 1 Distribution and Supply System. The current rated capacity of the water treatment facility is 224m³/day.

The source water is drawn from a groundwater well located within the pump house, at 3342 Irwin St. The surrounding land masses are primarily residential, or agricultural with a railway running adjacent to the property. In 2009 the well source was deemed to be GUDI and as such additional equipment was added to the treatment process. The well provides good quality raw water with observed low turbidity, low colour and consistent temperature. Bacteriological testing has shown little to no total coliform or e. coli contamination.

The water treatment process includes a multi-step treatment course which helps to ensure a multi-barrier approach is applied to water production, with each step removing organic or pathogenic components, thereby aiding in attaining regulatory compliance and promoting increased public health protection. The following processes make-up the multi-step treatment courses



Uncontrolled when printed Page 21 of 56

6.2.1 Description of Raw Water Source

The groundwater system draws water from one well, located at 3342 Irwin Street, which serves the Hamlet of Glen Robertson. It is believed to be a shallow aquifer under the influence of surface water. The water is found to contain higher levels of iron, colour and hardness, with the colour most likely being caused by iron oxides.

Both temperature and turbidity are relatively consistent throughout the year, and there are no predictable operational challenges or threats relating to the raw water source.

Raw Water Characteristics						
Year		2020		2021	2	2022
Parameter	Average	Range	Average	Range	Average	Range
Total Dissolved Solids (ppm)	819	616 - 996	780	564 - 957	769	568 - 905
UV Transmittance (%)	100	94 - 100	100	95 - 100	99	91 -109
Turbidity (NTU)	0.35	0.08 - 0.90	0.35	0.10 - 0.82	0.43	0.10 - 2.28
Total Coliform (cfu/100mL)	0	0 - 0	0	0 - 5	0	0 - 10
E. Coli (cfu/100mL)	0	0 - 0	0	0 - 0	0	0 - 1

6.2.2 System Description

Well

The drilled well is 18m deep with a 300mm diameter casing. It is equipped with a submersible well pump, rated at 2.6 L/s with a 50mm diameter discharge pipe connected to the internal piping. The pump starts and stops based on pressure settings within the SCADA. During the SCADA installation a fail-safe was also implemented into system so that if communication is lost the well pump will revert back to the well pressure switch in order to maintain operations. This is critical as there is no pumping redundancy in this system.

Pressure

System pressure is maintained by 5 pneumatic pressure tanks operating in at between 275kPa to 400kPa to keep constant pressure. The tanks work simultaneously but each tank is equipped with a manual isolation valve in the event it needs to be taken offline for repair or maintenance.

Prior to the SCADA installation no trending was available as only on-site verification of pressure gauge was possible. On-line monitoring is now possible as a new automated pressure sensor was installed in order to trend the reading through the SCADA system, installed in 2022.

Filtration

The raw water is filtered prior to primary disinfection, which is a requirement of the UV systems installed. Each UV unit is preceded by 2 filters working in series, with the primary filter rates for 5 micron and the secondary filter rated for 1 micron. These filters are included in the maintenance routines to ensure operation and preventing filtration breakthrough. There is no automated monitoring of this process.

Disinfection

The primary source of disinfection is ultraviolet treatment and chlorination. The UV systems installed are 3 Hallett 500PN UV systems, which operate 2 in service and 1 in standby. These units are equipped with an automatic shutdown which will be activated if the treatment levels fall below the treatment setpoints

Uncontrolled when printed Page 22 of 56

but are not equipped with automatic switch over in the event of failure. The UVs are also equipped with battery back-up to ensure operations during power transfer to generator.

On-line monitoring is completed through the SCADA system including alarms setpoints. The inputs monitored are UV Transmittance, UV Intensity, UV dosage and lamp life. Prior to SCADA implementation, no trending was available, but alarms were in place to ensure operation and treatment quality.

Chlorination is used for both primary and secondary disinfection. This is achieved by using sodium hypochlorite, rated at 12%, which operators manually transfer from the supplier's dell can into 1 storage tanks which supplies the 2 dosing pumps. The sodium hypochlorite is pumped to the injection point located on header pipe post UV treatment after which the water is directed to the chlorine contact disinfection piping. The residual contact time and disinfection is achieved through approximately 52m of uni-directional piping located below ground adjacent to the pumping station. A flush port is located at the end of the piping, which allows operators to flush out any poor-quality water prior to entering the distribution. There are also 3 valves located within the piping, which allow for the isolation and by-pass of the piping in the event the contact chamber requires maintenance.

The 2 dosing pumps operate as lead and lag and are equipped with automatic switch over in the event of pump failure. The pumps are connected into the SCADA system and the dosing is paced to the treated flow rates. The dosing system pressure is also incorporated into the SCADA system to help operators identify potential issues prior to process breakdown. Any faults or failures will trigger an alarm and oncall operator notification.

Free chlorine residuals are monitored by on-line analysers located after injection and after disinfection. This ensures any deviation in dosing or treatment can be identified throughout the full process. The analysers are tied into the SCADA system for monitoring, recording, trending, and alarm settings. If any alarm setpoints are exceeded, an alarm is initiated through the SCADA and relayed to the alarm call out system and the on-call operator will be notified.

Turbidity

The treated water turbidity is currently being monitored at the pumping station with an on-line analyzer. This unit is incorporated into the SCADA system for monitoring, recording, trending, and alarm settings. If any alarm setpoints are exceeded an alarm is initiated through the SCADA system as previously described.

Continuous Monitoring of Finished Water

A magnetic flow meter rated at 85 m³/hr monitors treated water pumped and activates the chemical metering pumps. This unit is incorporated into the SCADA system for monitoring, recording, trending, and alarm settings. If any alarm setpoints are exceeded, an alarm is initiated through the SCADA and the on-call operator will be notified.

Emergency Power

The pumping station is equipped with a 14kW natural gas-powered emergency generator set, which will automatically transfer in the event of power outage. Routine internal and external maintenance is completed to ensure operation.

Uncontrolled when printed Page 23 of 56



NORTH GLENGARRY NORD

Document Number: QMS SYS-OP PLAN

6.2.3 Distribution System Key Elements

The distribution consists of approximately 800m of 150mm PVC piping, 3 distribution valves, 3 flushing ports, and approximately 52 service connections. Distribution system flushing can only be completed through the flushing ports within the system, as no fire hydrants or other flushing devices are installed. Valves are exercised and the flushing ports are operated annually during the planned maintenance program to ensure equipment operation. This system cannot support fire flows and as such, fire wells are in place at various points in the hamlet, which is outside the scope of the drinking water system.

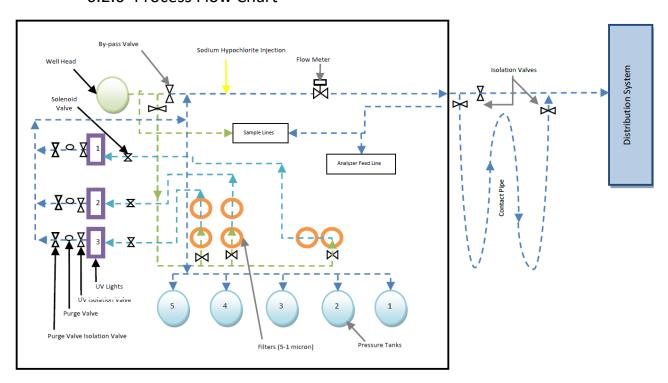
6.2.4 Critical Upstream or Downstream Processes

The Glen Robertson Drinking Water system is not connected to any adjoining water systems, and there are no critical upstream or downstream processes.

6.2.5 Operational Challenges or Potential Threats

The main operational challenges or potential threats to the system is the lack of redundancy in the source water and lack of secondary storage. Currently there is only one production well and no secondary storage such as holding tanks or water towers. This means the single production well is the only source of water and system wide pressure. In the event of failure or maintenance shutdown of the production well, the treatment plant would be isolated from the distribution system, causing a system wide pressure loss. Alternative measures have been used in the past to provide users with water, but this requires planning and coordination with external contractors. Contingency plan CAP019 has been created to supply the distribution with water in the event of planned maintenance or an extended supply issue.

6.2.6 Process Flow Chart



Uncontrolled when printed Page 24 of 56

6.2.7 Distribution System Schematic



7. Risk Assessment

The Township of North Glengarry recognizes that one of the key purposes of the QMS standard is to encourage system operators to identify, assess, manage and communicate the risks inherent to drinking water systems. In keeping with this purpose and its requirements, the Township of North Glengarry has developed a QMS Risk Assessment Procedure (QMS SYS-P8) and included it in the Appendices of this Operational Plan. The procedure ensures a means for consistently assessing risk and presents an opportunity for management to focus its drinking water resources more effectively based on the results of the Risk Assessment process.

The outcomes of the most recent Risk Assessment process are discussed and summarized in Element 8 of this document.

Uncontrolled when printed Page 26 of 56

8. Risk Assessment Outcomes

The Drinking Water Quality Management Standard (DWQMS) requires that the following outcomes of the risk assessment be documented:

- Consideration of potential hazardous event and associated hazards identified by the MOE document titled Potential Hazardous Events for Municipal Residential Drinking Water Systems
- Potential hazardous events and associated hazards.
- Assessed risks associated with the occurrence of hazardous events,
- A ranking of the hazardous events that have been identified,
- The identified control measures to address the potential hazards and hazardous events,
- The identified critical control points and their respective critical control limits,
- Procedures and/or processes to monitor the critical control limits,
- Procedures to respond to deviations from the critical control limits, and
- Procedures for reporting and recording deviations from the critical control limits.

Using the QMS Risk Assessment Procedure (QMS SYS-P8), the Township of North Glengarry's drinking water facilities have been evaluated to identify and quantify potential risks to drinking water quality, as described above. As described in the procedure, complete risk assessments have been conducted separately for each individual subsystem:

- 1. The Alexandria Drinking Water System
- 2. The Glen Robertson Drinking Water System

The operational subsystem's comprehensive risk assessment outcomes are documented on the Hazard Identification and Risk Assessment form (QMS SYS-F4) which can be found in the Appendix C of this document. The relevant critical control points procedures that were created as a response to CCP identified can be found in Appendix B of this document.

8.1 The Alexandria Drinking Water System Ranked Hazards Table

The completed Hazard Identification and Risk Assessment form (QMS SYS-F4A) for the system can be located in Appendix C1 QMS Comprehensive Risk Assessment Outcomes- Alexandria.

8.1.1 Rationale for Inclusion/Exclusion of CCPs

Inclusions:

- All hazards/hazardous events total score that met or exceeded the risk threshold of "8" were
 evaluated for consideration as a critical control point (CCPs) by the risk assessment team.
- No hazards below the risk threshold were included for consideration as CCPs.
- The risk threshold was determined by the risk assessment team based on the lowest score for all processes that have a direct impact on primary or secondary disinfection.

Exclusions:

 Several hazards/hazardous events that exceeded the risk threshold were not deemed to be critical control points. These events were excluded from consideration as CCPs as no effective and timely controls are in place to prevent or mitigate their occurrences.

Uncontrolled when printed Page 27 of 56

- As such, they have been classified as emergency situations, and included for discussion in the QMS Emergency Management Procedure (QMS SYS-P10).
- As events are evaluated through QMS SYS-P10, contingency action plans will be created to help operational staff respond to incidents in order to strengthen the emergency response and diminish the hazardous outcomes.

8.1.2 Critical Control Points (CCPs)

The processes described in the procedures below are those that met or exceeded the risk threshold and offered operators an opportunity to monitor, control or mitigate the hazards in real time. These procedures address the process critical control limits and response to deviations or failures. The procedures can be found in the Appendix B of this manual and include:

- Appendix B1: QMS OP-P1 Coagulant Dosing System Failure CCP Procedure
- Appendix B2: QMS OP-P2 Polymer Dosing System Failure CCP Procedure
- Appendix B3: QMS OP-P3 Alexandria WTP Primary Disinfection Failure CCP Procedure
- Appendix B4: QMS OP-P4 Alexandria WTP Primary Disinfection Monitoring Equipment Failure CCP Procedure
- Appendix B5: QMS OP-P5 Distribution Combined Chlorine Residual CCP Procedure
- Appendix B8: QMS OP-P8 Combined Chlorine Residual Boosting CCP Procedure

8.2 The Glen Robertson Drinking Water System Ranked Hazards Table

The completed Hazard Identification and Risk Assessment form (QMS SYS-F4G) for the system can be located in Appendix C2 QMS Comprehensive Risk Assessment Outcomes- Glen Robertson.

8.2.1 Rationale for Inclusion/Exclusion of CCPs

Inclusions:

- All hazards/hazardous events total score that met or exceeded the risk threshold of "8" were
 evaluated for consideration as a critical control point (CCPs) by the risk assessment team.
- No hazards below the risk threshold were included for consideration as CCPs.
- The risk threshold was determined by the risk assessment team based on the lowest score for all processes that have a direct impact on primary or secondary disinfection.
- No hazards below the risk threshold were included for consideration as critical control points.

Exclusions:

- Several hazards/hazardous events that exceeded the risk threshold were not deemed to be critical control points. These events were excluded from consideration as CCPs as no effective and timely controls are in place to prevent or mitigate their occurrences.
- As such, they have been classified as emergency situations, and included for discussion in the QMS Emergency Management Procedure (QMS SYS-P10).
- As events are evaluated through QMS SYS-P10, contingency action plans will be created to help operational staff respond to incidents in order to strengthen the emergency response and diminish the hazardous outcomes.

Uncontrolled when printed Page 28 of 56

8.2.2 Critical Control Points (CCPs)

The processes described in the procedures below are those that met or exceeded the risk threshold and offered operators an opportunity to monitor, control or mitigate the hazards in real time. These procedures address the process critical control limits and response to deviations or failures. The procedures can be found in the Appendix B of this manual and include:

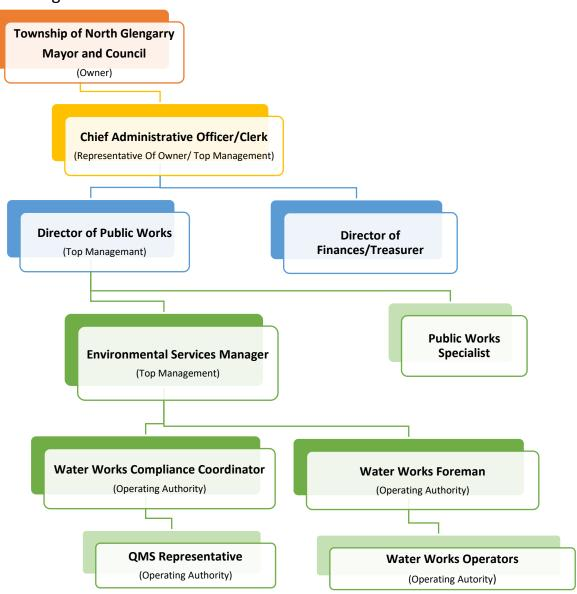
- Appendix B6: QMS OP-P6 Glen Robertson Secondary Disinfection CCP Procedure
- Appendix B7: QMS OP-P7 Glen Robertson WTP Primary Disinfection CCP Procedure

Uncontrolled when printed Page 29 of 56

9. Organizational Structure, Roles, Responsibilities and Authorities

The township organization is made up of various personnel in a multitude pf positions, each of which carries their own unique set of roles, responsibilities, and authorities. The organizational structure and descriptions listed below is only a small portion of the overall organization, who roles have a direct effect directly impact the provision of safe and reliable drinking water. No other personnel roles will be described in the manual as they are deemed outside of the scope of this system.

9.1 Organizational Structure



Uncontrolled when printed Page 30 of 56

Document Title: DWQMS Operational Plan 2.0

Document Number: QMS SYS-OP PLAN

9.2 Roles, Responsibilities and Authorities

9.2.1 The Township of North Glengarry Mayor and Council (Owner)

Responsibilities	710.0110.100
 Overall responsibility to provide safe and reliable drinking water to the customers of North Glengarry Participating in council meetings, committee meetings, and any other bodies as appointed, or as required Evaluating the operation and administration of the municipality through the information provided from various key staff or through public input. Setting policies, procedures and programming throughout various levels in the municipality or approving such actions as required Ensure the provision of all necessary resources for the maintenance and operations of the various departments including the waterworks infrastructure and the Quality Management System Endorse the QMS Operational Plan 	 Perform all duties as described under responsibilities Delegate the management and operations of various departments including the drinking water system to qualified staff Overall administrative and financial authority relating to the drinking water system Review, revision and approval of proposed by-laws, expenditures, user fees and taxation rates Recommend changes to the Operating Authority's QMS Operational Plan

9.2.2 Chief Administrative Officer (Top Management)

Responsibilities	Authorities
 Oversight of the operation and management of all departments within the Corporation of the Township of North Glengarry 	 Act as technical, financial and administrative authority relating to all departments within the Township of North Glengarry
 Overall responsible for communications between Council and all department senior staff Ensure that bylaws, policies, and procedures of 	 Communicate major or unforeseen expenditures or issues to council for approval or informational purposes
the Township are communicated and complied with by all departments	 Communicate council policies or operational directions to department heads
 Direct oversight and supervision of all departmental management staff 	 Hire, evaluate, discipline or fire management staff or directors, as required
 Endorsement of the QMS Operational Plan and participating in the Management Review of the QMS 	Lead or participate in, conduct, or commission analysis of the Operational Subsystems to enable effective long-term
Participate in the Management Review	planning and budgeting relating to staffing and infrastructure, maintenance and capital work, and communicate the outcomes of these reviews to the Owner

Document Title: DWQMS Operational Plan 2.0

Document Number: QMS SYS-OP PLAN

9.2.3 Director of Public Works (Top Management)

Responsibilities	Authorities
Directs the overall co-ordination and business affairs of the Water Works Department, Roads Department, RARE, Landfill Sites and Drainage	 Assume or assist in the command of emergency situations in the Operational Subsystems
Department Report system conditions, major incidents, or financial needs to Top Management Staff or council, as required Determine, obtain or provide the resources	 Prepare effective long-term planning and budgeting relating to staffing and infrastructure, maintenance and capital works Communicate the outcomes of long-term planning and budgeting reviews to the Owner
needed to maintain and continually improve the systems under the various departments, including the Drinking Water Systems and the Quality Management System	Communicate with regulatory bodies on legal and compliance issues relating to drinking water Prepare responses to regulatory bodies on
 Overall responsible for communications between Top Management and all department managers 	legal and compliance issues relating to drinking water
 Oversee the financial budget and expenditures in conjunction with the department heads. 	Hire, evaluate and discipline management and operational staff
 Ensure adequate staffing levels of competent operational staff 	
 Endorsement of the QMS Operational Plan and participating in the Management Review of the QMS 	
 Participate in the Provision of Infrastructure Review and the Management Review 	
 Administration of collective bargaining agreement for operational staff 	
To adhere to all Township Policies that are applicable to tasks and personal conduct	

Uncontrolled when printed Page 32 of 56

Document Title: DWQMS Operational Plan 2.0

Document Number: QMS SYS-OP PLAN

9.2.4 Environmental Services Manager (Top Management)

Responsibilities	Authorities
 Directs the overall planning, co-ordination, and control of the technical activities of the Water Works Department and Landfill Site Ensures adequate staffing levels to achieve department servicing needs 	 Acts as ORO status for the Water Works Department Communicate with regulatory bodies on legal and compliance issues relating to drinking water
 Ensures that the Drinking Water Operational Subsystems are being operated in compliance with current regulations and that a safe and reliable supply of water is being provided to customers of North Glengarry Reports system conditions or major incidents to Director of Public Works Oversees the financial budget and expenditures in conjunction with the Director of Public Works Ensures a Quality Management System is in place that meets the requirements of the Drinking Water Quality Management Standard Ensures that Staff is aware of all applicable legislative and regulatory requirements that pertain to their duties for the operation of the subject systems Conduct, at a minimum, periodic assessments of operator competency, as required Participate in the Infrastructure, Maintenance, Rehabilitation and Renewal Review, the Provision of Infrastructure and the Management Reviews To adhere to all Township Policies that are applicable to tasks and personal conduct 	 Prepare responses to regulatory bodies on legal and compliance issues relating to drinking water Assist with hiring, training, and disciplining operators Review and approve building or system expansion requests Select contractors and equipment as required Ensure that staff is in place to effectively manage the Operational Subsystems and the QMS Prepare effective long-term planning and budgeting relating to staffing and infrastructure, maintenance, and capital works Prepare, review, and approve system design specifications or building developments Select and/or approve contractors and equipment suppliers Manages external operational training scheduling and tracking, with assistance from public works specialist

Uncontrolled when printed Page 33 of 56

Document Title: DWQMS Operational Plan 2.0

Document Number: QMS SYS-OP PLAN

9.2.5 Water Works Compliance Coordinator

Responsibilities **Authorities** • Ensure a Quality Management System is in • Acts as the QMS Representative place that meets the requirements of the • Acts as OIC in all systems, provided proper Drinking Water Quality Management Standard licensing and training have been achieved • Oversee the QMS by ensuring that processes • In absence of designated ORO, can act as ORO and procedures are established, effectively • Review, change, update and improve the QMS communicated, and maintained Operational Plan • Report to Top Management on the QMS in • Create and/or change QMS forms as required regard to the performance, regulatory changes, Create and/or change system procedures, or resources needed to maintain system action plans or other materials required with • Ensure that current versions of documents input for operational staff required by the QMS available to all users as per • Prepare and conduct the Infrastructure, the QMS Document Control Procedure (QMS Maintenance, Rehabilitation and Renewal SYS-P1) Review, the Provision of Infrastructure and • Promote awareness of the QMs throughout the the Management Review Operating Authority • Respond to Corrective Action Requests • Lead the annual Infrastructure, Maintenance, • Respond to various information request on Rehabilitation and Renewal Review, the behalf of Township, on compliance and Provision of Infrastructure and the conformance issues **Management Reviews** • Purchase supplies withing internal procedures Additional responsibilities as specified including overall responsibility for the risk assessments, • Submit approved reports to the applicable emergency management reviews, staff training ministry or government body and scheduling internal/external audit and • Maintain, input or review system data logs compliance inspections electronic logbooks as required • Ensure annual essential supplier communications is completed and tracking any supplier issues that may arise • Reporting to regulatory bodies on compliance issues relating to drinking water • Completing various reports in regard to system operations and compliance, as per regulatory requirements • Ability to operate, monitor and maintain the water works system • Set-up and manage sampling requirements • To adhere to all Township Policies that are applicable to tasks and personal conduct

Uncontrolled when printed Page 34 of 56

Document Title: DWQMS Operational Plan 2.0

Document Number: QMS SYS-OP PLAN

9.2.6 Water Works Foreman

Responsibilities	Authorities
Maintain required certification for Treatment & Distribution System Operation (as applicable),	Acts OIC in all systems, provided proper licensing and training have been achieved
as per the Ministry of the Environment regulations	• In absence of designated ORO, can act as ORO
Responsible for oversight of day-to-day operations of the Water Works Department	 Maintain awareness of the activities of operational staff as well as day to day operations and maintenance
 Conduct operational duties in compliance with current regulations 	Assist in the command of emergency situations in the Operational Subsystems
Ability to operate, monitor and maintain the water works system	Respond to or delegate water-related issues raised by customers, as required
Perform preventative maintenance as scheduled	Report any discipline issues to the Environmental Services Manager
• Ensure that the documents (procedures, forms) used in day-to-day operations are the appropriate version as described in the QMS Document Control Procedure (QMS SYS-P1)	Maintain and input appropriate system data logs into the proper electronic logbooks as required
Report document errors and omissions to the QMS Representative	Communicate with regulatory bodies on compliance issues relating to drinking water
Act upon, record and report incidents of non-	Purchase supplies withing internal procedures
compliance with regulations and system deficiencies	 Acts as OIC as per Environmental Services Manager discretion, provided proper licensing and training have been achieved
Understand the QMS and be able to describe their role within it to auditors and inspectors	Ensure health and safety procedures are
To train and regularly assess the competency of operators	followed and all PPE is available and used as required
Scheduling or delegating the scheduling of internal and external maintenance programs or contractors, as required	Recommend changes to the QMS Operational Plan or forms used
Scheduling on-call rotation to ensure personnel coverage	
To adhere to all Township Policies that are applicable to tasks and personal conduct	

Uncontrolled when printed Page 35 of 56

Document Title: DWQMS Operational Plan 2.0

Document Number: QMS SYS-OP PLAN

9.2.7 Class OIT-4 Trained Operational Staff (6mth service or greater)

Responsibilities	Authorities
 Maintain required certification for Treatment & Distribution System Operation (as applicable), as per the Ministry of the Environment regulations 	 Can be designated as OIC, as per Environmental Services Manager discretion, provided proper licensing and training have been achieved
 Conduct daily operational duties in compliance with current regulations and internal policies and procedures Perform preventative internal maintenance as scheduled or communicating with external 	 Provided training to OIT or new operational staff if required Maintain and input appropriate system data logs into the proper electronic logbooks as required
 contractors for maintenance needs as needed Collect samples, perform testing, review trending and adjust treatment processes as required to ensure safe water quality and regulatory compliance is being upheld Act upon, record and report incidents of noncompliance with regulations as per O. Reg 170/03 and O. Reg 128/04 Ensure that the documents (procedures, forms) used in day-to-day operations are the appropriate version as described in the QMS Document Control Procedure (QMS SYS-P1) Report document errors and omissions to the QMS Representative 	 Respond to water-related issues raised by customers as required Recommend changes to the QMS Operational Plan or forms used Purchase supplies within internal procedures parameters Ensure health and safety procedures are followed and all PPE is available and used as required Schedule or coordinate work with external contractors as needed or instructed
 Understand the QMS and be able to describe their role within it to auditors and inspectors Attend training as required to maintain licenses, obtain records of training and provide these records to the Public Works Specialist To adhere to all Township Policies that are applicable to tasks and personal conduct 	

Uncontrolled when printed Page 36 of 56

Document Number: QMS SYS-OP PLAN

9.2.8 New Operational Staff Class OIT-4 (6mth service or less)

Responsibilities	Authorities
 Achieve training and certification requirements, for water treatment and distribution as per Ministry of Environment regulations, within timelines as agreed upon during hiring 	 Perform operational duties only under direct supervision or advisement of trained operator, where trained operator will review all actions within set timelines
 Actively attend required training (internal and external) Perform preventative maintenance as scheduled or as instructed by trained operator, supervisor, or manger Assist in collection of samples, perform testing, review trending, under supervision of a trained operator Act upon, record and report incidents of noncompliance or operational anomalies to 	 Process adjustment only under direct supervision or advisement of trained operator, where trained operator will review change within set timelines Respond to water-related issues raised by customers when instructed by trained operator, supervisor or management Recommend changes to the QMS Operational Plan or forms used
 supervising operator Understand the QMS and be able to describe their role within it to auditors and inspectors 	
Ensure that the documents (procedures, forms) used in day-to-day operations are the appropriate version as described in the QMS Document Control Procedure (QMS SYS-P1)	
 Report document errors and omissions to the QMS Representative 	
To adhere to all Township Policies that are applicable to tasks and personal conduct	

9.2.9 Trained Personnel or Seasonal Helpers

Responsibilities	Authorities	
Assist in operational maintenance programs as instructed by trained operational staff or	 Perform tasks as per instruction of Trained operator or management 	
management	 Record actions as per instruction of 	
Must report system process conditions when	operational staff	
issues or deficiencies are noted	 Respond to water-related issues raised by customers when instructed by trained operator, supervisor, or management 	
 Attend required training as per management discretion 		
Ensure all PPE required for work is available and used as needed		
To adhere to all Township Policies that are applicable to tasks and personal conduct		

Uncontrolled when printed Page 37 of 56

10. Competencies

Competence can be defined as the ability to do assigned tasks successfully and efficiently. It is measured through the observation of an individual's ability to apply knowledge and skills through their education, training, and experiences. The following tables identifies the minimum competencies of Water Works Staff whose roles directly impact the provision of safe and reliable drinking water and how those competencies are measured.

The Public Works Specialist maintains an ongoing, electronic record of training hours, including:

- License details and expiry dates for each operator,
- Director approved training required and completed, and
- On-the-job training required and completed.

The Township of North Glengarry provides financial support to staff challenging operator certification examinations, renewing or upgrading certification and for staff to attending training related events or conferences. The methods used by the Township to ensure competence of the personnel directly involved in the production of safe drinking water are summarized in the following table.

10.1 Required Competencies

Role	Required Competencies
Owner	 Elected official through municipal council election Should obtain the Responsibilities Under the Statutory Standard of Care-Safe Drinking Water Act training to ensure understanding and oversight responsibilities.
Top Management	 Must obtain the Responsibilities Under the Statutory Standard of Care-Safe Drinking Water Act training to ensure understanding and oversight responsibilities A theoretical or working knowledge of the Safe Drinking Water Act and applicable regulations. Understanding of the DWQMS and QMS Operational Plan. Ability to effectively communicate QMS and Regulatory issues to staff, Council, and external agencies. Effective budgeting analysis and preparation skills
Environmental Services Manager	 An advanced theoretical and working knowledge of the Safe Drinking Water Act and applicable regulations sufficient to identify, report, and respond to adverse drinking water conditions when they occur. Ability to effectively communicate QMS and Regulatory issues to staff, Council, and external agencies. High level of technical knowledge of the Township's drinking water systems sufficient to prevent and/or mitigate hazards to drinking water safety. Effective budgeting analysis and preparation skills Thorough understanding of the DWQMS and QMS Operational Plan. Minimum Class 3 Water Treatment Certificate. Minimum Class 2 Water Distribution Certificate. Valid driver's license.
Water Works Compliance Coordinator	 Thorough understanding of DWQMS and QMS Operational Plan. QMS and QMS Internal Audit Training. A working knowledge of the Safe Drinking Water Act and applicable regulations sufficient to interpret, understand and communicate, as required, all QMS references to them. High level of administrative capabilities, strong written communication abilities and computer skills.

Uncontrolled when printed Page 38 of 56

Drinking Water Quality Management System

Document Title: DWQMS Opera	rational Plan 2.0	Document Number:	QMS SYS-OP PLAN

Role	Required Competencies
Water Works Foreman	 A working knowledge of the Safe Drinking Water Act and applicable regulations sufficient to identify, report, and respond to adverse drinking water conditions when they occur. Technical knowledge of the drinking water systems operated by the Township sufficient to prevent and/or mitigate hazards to drinking water safety. Strong understanding of what is required to operate and maintain the drinking water facilities that the Township operates. Foreman must be able to keep the facilities running and keep them clean. Ability to follow QMS and Operational procedures. Ability to effectively communicate QMS and Regulatory issues to staff. Minimum Class 3 Water Treatment Certificate. Minimum Class 2 Water Distribution Certificate. Valid driver's license.
Operators (Trained and New)	 A working knowledge of the Safe Drinking Water Act and applicable regulations sufficient to identify, report, and respond to adverse drinking water conditions when they occur. Technical knowledge of the drinking water systems operated by the Township sufficient to prevent and/or mitigate hazards to drinking water safety. Strong understanding of what is required to operate and maintain the drinking water facilities that the Township operates. Operators must know how to keep the plants running and keep them clean. Ability to follow QMS and Operational procedures. Minimum OIT Water Treatment Certificate while working towards the highest level attainable. Minimum OIT Water Distribution Certificate while working towards the highest level attainable. Valid driver's license.
Seasonal/Trained Helpers	 Valid driver's license. Physically ability to do tasks as required Ability to work flexible hours if required

10.2 Satisfying Competencies

Role	Methods for Satisfying Competency
Owner	completing training as required
Top Management	 Ensures CAO and council are briefed on operating conditions and the systems financial needs, typically through the Director of Public Works Ensures, at a minimum, QMS status update is communicated to CAO and owner Ensures relevant changes to drinking water regulations are communicated to CAO and Council, as necessary
Environmental Services Manager	 Candidates for hire must submit proof of education, licensing, and other required competencies during the hiring process Maintaining of the required licenses and certification. Internal or external training on various topics such as confined space, occupational health and safety, treatment process operations, regulatory requirements, equipment operations, maintenance, contingency plans, and treatment equipment technologies. System updates are communicated at regularly scheduled meetings. Periodically, the Director of Public Works assesses the Environmental Services Manager's competency and completed training hours in the current license cycle. The review is kept on site within the Township's filing system.

Uncontrolled when printed Page 39 of 56

The Township of North Glengarry

Drinking Water Quality Management System

Document Title: DWQMS Operational Plan 2.0 Document Number: QMS SYS-OP PLAN

Role	Methods for Satisfying Competency
Water Works Compliance Coordinator	 Candidates for hire must submit proof of education, licensing, and other required competencies during the hiring process Maintaining of the required licenses and certification. The QMS Representative receives training relating to the QMS and associated standards and regulations. Internal and external training on various topics such as confined space, occupational health and safety, treatment process operations, regulatory requirements, equipment operations, maintenance, contingency plans, and treatment equipment technologies. System updates are communicated at regularly scheduled meetings. Periodically, the Environmental Services Manager will assess the competency and completed training hours in the current license cycle. The review is kept on site within the Township's filing system.
Water Works Foreman	 Candidates for hire must submit proof of education, licensing, and other required competencies during the hiring process Maintaining of the required licenses and certification. Internal or external training on various topics such as confined space, occupational health and safety, treatment process operations, regulatory requirements, equipment operations, maintenance, contingency plans, and treatment equipment technologies. System updates are communicated at regularly scheduled meetings. Staff issues are reported to the Environmental Services Manager as observed or as reported by other concerned staff members. Periodically, the Environmental Services Manager assesses the Water Works Foreperson's competency and completed training hours in the current license cycle. The review is kept on site within the Township's filing system.
Operators (Trained and New)	 Candidates for hire must submit proof of education, licensing, and other required competencies during the hiring process Maintaining of the required licenses and certification. Successfully complete internal and external training on various topics such as confined space, occupational health and safety, treatment process operations, regulatory requirements, equipment operations, maintenance, contingency plans, and treatment equipment technologies. System updates are communicated at regularly scheduled meetings. Staff issues are reported to the Environmental Services Manager or the Water Works Foreman as observed by concerned staff members. Periodically, the Environmental Services Manager and Foreman assesses the operational staff competency and completed training hours in the current license cycle. The review is kept on site within the Township's filing system.
Operators in Training & Seasonal/Trained Helpers	 Candidates for hire must submit proof of education, licensing, and other required competencies during the hiring process Internal or external training on various topics such as confined space, occupational health and safety, treatment process operations, regulatory requirements, equipment operations, maintenance, contingency plans, and treatment equipment technologies, as required.

Uncontrolled when printed Page 40 of 56

Document Number: QMS SYS-OP PLAN

11. Personnel Coverage

11.1 General Information

The Environmental Services Manager is currently the Overall Responsible Operator (ORO). In the event that the Manager is unavailable, the Compliance Coordinator or the Water Works Foreman can be deemed to be ORO until the manager's return to duty. In order to be designated as ORO a person must hold the same level certification or one class higher for the highest designated system operated, for example a Class 3 Water Treatment Facility would require a class 3 treatment certification or higher. In the event that no qualified personnel are available, an operator with certification of one class lower than the subsystem may assume the ORO responsibilities for up to 150 days within a calendar year.

The Operator in Charge designation can be applied to any or all operators that hold a class 1 or greater certificate. Currently the on-call operator will assume the OIC designation during all outside of working hours, otherwise all operational staff that meet the OIC requirements can be deemed as OIC in the facilities worked. In the event no qualified personnel are available a professional engineer can be designated at OIC for 180 days in a 24-month period.

The on-call operator is currently determined through staff scheduling. Any operator that maintains a minimum of a class OIT certificate, who has been trained and worked within the operational system for a minimum of 6 months and is deemed competent enough to respond to adverse scenarios is eligible to be scheduled for on-call operations. The on-call operator is responsible for ensuring that the on-call cell phone is transferred to him/her, as all after-hours calls are received through the on-call operator's cell phone. He/she is to investigate the nature of all the calls received and the actions taken are recorded in the appropriate electronic logbook or in the Access E11 app.

Water Works employees are unionized workers and as such are under a collective agreement with the Township of North Glengarry, typically a 3yr duration or as defined through article 19 of the current agreement in place. This agreement solely affects the water works department and under article 7 of the agreement the operational work hours and overtime is described.

11.2 Emergency Scheduling and Response

The Water Works Foreman is responsible for on-call scheduling, which is completed annually, and forwarded to operational staff prior to commencement. Once schedule is posted any changes that are required by operational staff due to scheduling conflicts can be completed and recorded by operational staff. All after-hours emergency calls are handled by on-call personnel according to the rotational schedule. If additional assistance is required after-hours, the on-call operator contacts other operators, in a specified manner as per the collective agreement.

The drinking water systems are monitored constantly through various means. All systems are equipped with a security system with audible alarms, set points and call out capabilities. The security system's call central will receive the alarm and communicate with the on-call operator through cell phone to advise in the event of an active alarm. If for any reason the on-call operator misses the call, the security system is to follow a list of numbers to call until someone can be reached. The Alexandria Water Treatment Plant, Alexandria Water Tower, Booster Station, Maxville Water Tower, Glen Robertson Water Treatment Plant and Glen Robertson Church distribution analyzer are all monitored by the Supervisory Control and Data Acquisition (SCADA) system. Once an alarm set point is reached, it

Uncontrolled when printed Page 41 of 56

will trigger an alarm through the security system to alert the on-call operator. All actions and alarms are to be recorded in the systems electronic logbook.

There are 2 methods in which the public can contact the on-call operator after hours, there is a direct phone number or if they call the main office and they will be directed to the afterhours emergency by selecting the line as required.

11.3 In the Event of a Walk-Out or Strike

As per the Ontario Labour Relations Act, all operational staff members covered by the collective agreement are not allowed to strike or walk out as long as the collective agreement is in place. In the rare likelihood of a strike or walkout, management would be required to fill in for operational duties within their abilities to do so, unless other procedures or contingencies are put into place.

11.4 Staff Shortage or Events Outside of Normal Operation

In the event of short-term staff shortage, the Water Works Foreman, Water Works Compliance Coordinator or Environmental Services Manager may schedule staff as required to ensure that operations are always maintained. In the event of a long-term shortage management can hire temporary employees for a limited duration of 6 months, as per the collective agreement.

In the event of extreme incident or special circumstances that last beyond 3 days, the water works foreman or Environmental Services Manager will proceed to schedule staff as required to ensure that operations are always maintained.

Currently there is no mutual aid agreement in place with any other specific municipalities, but the Township of North Glengarry is also a member of On-Warn System.

Uncontrolled when printed Page 42 of 56

12. Communications

The Township of North Glengarry acknowledges that if a QMS is not effectively communicated, it is not implemented. The DWQMS standard requires a procedure that describes how relevant aspects of the QMS are communicated between Top Management and:

- The Owner,
- Operating Authority Personnel,
- Suppliers, and
- The Public.

Additionally, the standard calls for a procedure to describe how QMS-related information is fed back to Operating Authority Top Management.

Through the QMS Communications Procedure (QMS SYS-P9), the Township seeks to ensure that all stakeholders of the Drinking Water System are aware of the QMS and its importance. Further, it aims to make certain that all who share responsibility for the production of safe and reliable drinking water understand their roles, the responsibilities and authorities that come with those roles, and the QMS processes and procedures that are relevant to those roles.

The QMS Communications Procedure (QMS SYS-P9) is attached in the Appendices of this document.

Uncontrolled when printed Page 43 of 56

Document Title: DWQMS Operational Plan 2.0 Document Number: QMS SYS-OP PLAN

13. Essential Supplies and Services

Essential supplies and services are products and services used in the production or operation of a drinking water system, which if absent can introduce risk or loss of production to the system. By documenting the level of quality expected, and by continuing to assess whether supplies and services consistently meet these requirements after they have been selected, an operating authority demonstrates due diligence in minimizing the risk to drinking water quality. Annually a letter is sent to essential suppliers highlighting the DQWMS, the quality standards expected and requires them to return a signed copy with contact and emergency contact information as acknowledgement of the service requirement.

13.1 Procurement Policy

The purchase of goods and services is regulated throughout the Township by the procurement policy by-law 15-2021, which is controlled and maintained through the treasury department. All forms in association with the procurement policy by-law are not within the DWQMS scope, as they are issued, controlled and archived through the treasury department. This policy includes pricing thresholds, including emergency purchases, that will allow and control purchasing throughout various levels of the Water Works Department. The by-law has been included in Appendix G2 for reference only.

13.2 Supplies and Services Procedure

The Township of North Glengarry has developed a procedure that describes how it ensures the quality and availability of supplies and services deemed essential to the drinking water systems it operates. The document is called the Essential Supplies and Services Procedure (QMS SYS-P7), and it is included with the Appendix A7 of this Operational Plan.

The QMS representative has created 2 documents to supplement the previously mentioned procedure, an Essential Supplier Listing (QMS SYS-T12) and Emergency Contact and Services Listing (QMS SYS-T13) in order to identifying all essential chemical/equipment suppliers and emergency contacts/external contractors to supplies and services are maintained. These 2 tables can be found under Appendix D1 and Appendix D2 of this manual.

13.3 Inventory Management

The Water Works department's goal is always to maintain a minimal stock of products on-site to ensure continued operations. This is performed by operators monitoring current supplies on-site and placing orders or direct ordering of specific parts as required, when authorized.

Product supply of chlorine gas is on a routine delivery schedule, pre-set annually by supplier. Staff continuously monitors supplies and if required emergency delivery can be arranged if quantity is insufficient prior to next delivery.

The Water Works department has also created a minimum inventory listing (QMS SYS-T14), which can be found under Appendix D3 of this manual. This listing contains essential and non-essential components which should always be kept on-site to ensure continual operations.

Uncontrolled when printed Page 44 of 56

14. Review and Provision of Infrastructure

The Township of North Glengarry has developed a procedure for the review of the infrastructure necessary to safely and effectively operate and maintain the drinking water systems belonging to and operated by the Township.

The procedure ensures a consistent, regular review of the condition and capacity of the drinking water systems that are operated by the Township of North Glengarry. A thoughtful, effective, and reliable review that is effectively communicated to the Owner ensures that infrastructure needs are appropriately communicated to those who can provide them.

The QMS Review and Provision of Infrastructure Procedure (QMS SYS-P3) can be found in Appendix A of this manual.

Uncontrolled when printed Page 45 of 56

Document Number: QMS SYS-OP PLAN

Document Title: DWQMS Operational Plan 2.0

15. Infrastructure Maintenance, Rehabilitation and Renewal

Effective maintenance programs help to safeguard the reliability and performance of a drinking water system, protect the investment of the Owner, and minimize risks to drinking water supply and quality. Currently the Township quantifies maintenance as planned and unplanned, as described below. The Maintenance Summary Tables for Alexandria (QMS SYS-T10A) and Glen Robertson (QMS SYS-T10G) were created to define and summarizes current practices and can be found in Appendix F of this manual.

The QMS Infrastructure Maintenance, Rehabilitation and Renewal Procedure (QMS SYS-P4) has been created and implemented to evaluate the existing practices and to determine any shortfalls that may arise, and it can be found in Appendix A of this manual.

Maintenance Summaries

The Water Works department maintains a site-by-site preventative maintenance program, headed by one assigned operator for all sites. He/she must review, maintain, and update the overall schedules and maintenance forms that are to be completed, as required. Equipment is evaluated and maintenance needs are placed onto existing schedules, which can include but are not limited to weekly, monthly, quarterly, and annually requirements. These documents have been updated to include QMS elements and are now incorporated into the QMS system. All forms are identifiable by individual titles, currency is achieved through version codes, and the assigned operator oversees storing and ensuring all records are readily available.

Distribution maintenance programs include periodic hydrant inspections, periodic leak detection, annual spring flushing program, annual valve exercising program, annual fall flushing program and annual hydrant winterization program. These programs are overseen by the Environmental Services Manager and/or the Water Works Foreman, who will assign specific tasks to appropriate staff members or outside contractors as required. Any deficiencies discovered during these programs are documented through the Access E11 program to ensure tracking and follow-up is completed. If the deficiency is high priority, operational staff will schedule repair as soon as reasonable possible. Otherwise, operational staff will perform repairs on an on-going basis as time allows or within reasonable timeframe.

Standard operating procedures are available for some of the maintenance practices, which are available through site specific operational manuals. These manuals are kept on-site for operational reference as needed.

The Township recognizes the importance of keeping these summaries current, communicating the programs and any modifications of them to the Owner, and periodically reviewing the effectiveness of its maintenance programs.

Unplanned Maintenance

Unplanned maintenance is the result of unforeseen equipment malfunction or breakdown. Maintenance is conducted as soon as possible after an issue is discovered, this may be performed by operational staff or external contractors. For each facility, repair and replacement activity is recorded in the facility's electronic logbook. For distribution issues operators will input incident in the electronic logbook and if applicable they record the incident in the Access E11.

Frequency and impact of equipment failure is included in the annual discussion of the Township's maintenance programs, as described in QMS SYS-P4.

Uncontrolled when printed Page 46 of 56

Rehabilitation and Renewal

Planning for rehabilitation and renewal now takes place through the annual budgeting process. The Director of Public Works in conjunction with the Environmental Services Manager are responsible for identifying rehabilitation and renewal projects through various means and inputs such as input from operational staff, the results from the annual infrastructure and maintenance review, the results from the annual provision for infrastructure review, vulnerable areas identified through previous deficiencies or breakdowns, equipment replacement selections and/or joint departmental capital works projects. Overall planned rehabilitation and renewal projects is then approved through Council's budgets approval processes.

The North Glengarry Asset Management Plan was created and controlled through the finance department, with departmental equipment/asset information input. It was put into place in 2015. Currently the Township is implementing a computer-generated software to better forecast the expected life cycle of each asset. This plan was put into place to better control asset management, to create a predictive replacement process rather than reactive replacement programs and to help the directors with annual budgeting for critical asset replacements. The public works specialist will have access to the software for cycle analysis and review as required.

Long-Term Planning/Forecasting

The long-term planning and forecasting for the water works infrastructure is assessed through various studies based on the current state of the drinking water systems at that point, such as hydraulic modelling or system condition assessment reports. These reports will contain consultant recommendations and anticipated forecasting for maintenance, equipment upgrades or system expansions to ensure the infrastructure needs can be meet with potential increasing demands. Top management must ensure the reports are completed at a minimum of once every 10-15 years to ensure accuracy of information.

The upper tier municipality of Stormont Dundas and Glengarry Counties (SDG) is in the process of completing a population growth study, which will help to determine different growth and development scenarios. The results from this study will allow the top management to better assess the necessity for expansion, upgrades or replacements to drinking water systems based on potential areas of increased demands. These findings will be integrated into the rehabilitation and renewal strategy to provide more consistently long-term planning.

Additionally, staff are undertaking consultation with SDG, the conservation authorities, engineering firms and emergency authorities to build the resiliency of the drinking water system to the increased likely hood of impacts from climate change and other adverse environmental conditions.

Uncontrolled when printed Page 47 of 56

16. Sampling, Testing and Monitoring

The Township of North Glengarry understands the importance of sampling, testing, and monitoring of water quality at various stages to ensure regulatory compliance in order to safeguard the production of drinking water. As indicated, regulatory requirements will specify various sampling parameters and set minimum sampling, testing, or monitoring frequencies.

The QMS Sampling, Testing and Monitoring Procedure (QMS SYS-P5), which outlines the overall requirements, has been implemented and can be located in Appendix A of this manual. The focus of the sampling, testing, and monitoring procedure is to:

- Ensure operational control over treatment processes and identify potential problems or anomalies early, if possible
- Ensure reliability of the samples, tests, and monitoring practices performed in order to meet legislated requirements,
- Promote consistent planned methods that are documented and communicated.

The Operating Authority ensures the following information is covered in the procedure:

- Details about how sampling, testing and monitoring is performed on the conditions most challenging to the drinking water system,
- Relevant sampling, testing, and monitoring activities that are performed upstream of the subject system (even if they are not carried out by the Operating Authority), and
- How the Owner and Operating Authority share sampling, testing and monitoring results

As an additional resource sampling and monitoring tables for each drinking water system, as listed below can be located in Appendix E of this manual.

- E1-QMS Alexandria Drinking Water System Sampling, Testing, and Monitoring Table (QMS SYS-T11A)
- E2-QMS Glen Robertson Drinking Water System Sampling, Testing, and Monitoring Table (QMS SYS-T11G)

Uncontrolled when printed Page 48 of 56

Document Number: QMS SYS-OP PLAN

17. Measurement and Recording Equipment Calibration and Maintenance

Measurement and recording devices are used throughout various processes to inform and guide an operator's actions within a drinking water system, those devices must be appropriately maintained and calibrated.

A procedure has been written and implemented that describes general requirements, time frames and routine check requirements for measurement and recording equipment used by the Township of North Glengarry. The QMS Measurement and Recording Equipment Calibration and Maintenance Procedure (QMS SYS-P6), can be found in Appendix A of this procedure. A comprehensive maintenance summary for each sub-system (QMS SYS-T10A and QMS SYS-T10G) has also been created and can be found in Appendix F of this manual.

As described in element 15, at each site a preventative maintenance program can be found, containing all required maintenance and forms to be completed.

Uncontrolled when printed Page 49 of 56

18. Emergency Management

The development, implementation and maintenance of procedures to ensure emergency preparedness are recognized by the Township of North Glengarry as an important facet of the QMS. Emergencies are defined as potential situations or service interruptions that may result in the loss of the ability to maintain a supply of safe drinking water to customers. By effectively anticipating and planning for emergency situations, the consequences of emergencies, when they occur, can be mitigated.

The Township of North Glengarry maintains emergency preparedness as described in its QMS Emergency Management Procedure (QMS SYS-P10). This procedure describes how the Operating Authority maintains, communicates, and tests the robustness of its emergency preparedness. Additionally, this document lists the emergency situations that are a natural outcome of the QMS Risk Assessment process (described by QMS SYS-P8), describes how responsibility for response and communication is delineated, refers to applicable operations procedures and provides a general list of emergency contacts.

The QMS Emergency Management Procedure (QMS SYS-P10) is included in the Appendices of this Operational Plan Manual. Specific operations procedures relating to the list of potential emergencies identified by the Township will be included in the QMS as they are developed.

Uncontrolled when printed Page 50 of 56

19. Internal Audits

An internal audit of the Township's QMS is conducted at a minimum of once per calendar year to ensure that:

- The QMS Operational Plan Manual (QMS SYS-OP PLAN) and its associated procedures meet or exceed the standard of the DWQMS for each element, and
- The Operating Authority is functioning in conformance with its own Operational Plan.

An effective internal audit program, conducted by positive internal auditors and supported by interested and involved management and personnel at various levels, is a useful tool for testing and improving the robustness of a QMS. High quality internal audits lead to continual improvement, a requirement of the DWQMS.

Additionally, internal audits serve a valuable purpose by providing feedback on the effectiveness of the QMS, and by informing and focusing the Management Review Process.

The output of the audit process is an audit report which includes:

- A completed audit checklist,
- Corrective action request (CAR) forms for each issue of non-conformance,
- A brief summary detailing the outcomes of the audit, including areas of strong performance and areas of non-conformance, and
- A list of suggested improvements to the audit process and audit checklist.

The Township of North Glengarry has described the process used to conduct internal audits in its QMS Internal Audit Procedure (QMS SYS-P11). This procedure is included as part of the Appendices of this document.

Uncontrolled when printed Page 51 of 56

20. Management Review

The Township of North Glengarry recognizes that support and oversight of the drinking water QMS is an important role fulfilled by Environmental Services Manager. The Management Review process supports a high level of connection and familiarity between Top Management and the QMS through various means of communication and enables focused and effective decision making regarding how to best improve and maintain the quality management system.

The Township has prepared a procedure that describes how QMS Management Reviews are to be conducted. The document is called the QMS Management Review Procedure (QMS SYS-P12) and it is included in the Appendices of this Operational Plan Manual.

In following the Management Review procedure, Director of Public Works ensures that the Owner receives consistent, timely, and focused information about how the QMS is functioning. Additionally, the process affords an opportunity to reinforce with the Owner the resources that are required to continue to maintain and improve the quality management system.

Uncontrolled when printed Page 52 of 56

21. Continual Improvement

A QMS cycle is described as plan, do, check and improve. The Township of North Glengarry recognizes that this Operational Plan is simply a first step in implementing and maintaining Quality Management System and strives to ensure engagement at various levels to try to avoid stagnation.

The Township continues to strive towards to continual improvement through various means:

- Annual Reviews Processes
 - an annual review of internal documentation and operations looking for operational or maintenance trends or potential methods for improvement of tracking information. This relies on internal processes and informational output from operational staff.
 - This review includes annual programs, as well as daily logs and maintenance programs. This
 information will be tracked through the annual infrastructure review.
- Evaluating and Addressing Best Management Practices
 - review and consider all best practice recommendation generated from external auditors, MOE or other governing bodies. These are to be evaluated at the annual infrastructure provisions review and changes are to be implemented through policy or procedure creation, if relevant.
- Preventative Non-Conformance Actions
 - operational staff, QMS Representative or the internal auditor can identify potential non-conformities within the operational system, and these actions if not changed could lead to potential non-conformances to the QMS system. All incidents are to be reported and recorded for evaluation. These are to be evaluated at the annual management review and changes are to be implemented through policy or procedure creation.
 - The Township of North Glengarry has created the QMS Preventative and Corrective Action procedure (QMS SYS-P14) to identify and manage corrective actions and to identify and implement preventative actions in order to mitigate risk.
- Corrective Actions
 - incidents are to be reviewed, root causes are to be determined and corrections are to be applied
 in the short term or long term as required. The Internal Auditor is to complete follow up to
 ensure actions have been completed.
 - The Township of North Glengarry has created the QMS Corrective Action Procedure (QMS SYS-P14) to identify and manage corrective actions and to identify and implement preventative actions in order to mitigate risk.
- Adverse Events and Consumer Complaints
 - incidents are to be recorded and reviewed during the weekly staff meeting and/or through the
 annual infrastructure review with staff. If an incident is a major event, a staff debrief will be
 completed after the event to determine best actions, operational strengths/weaknesses and if a
 CAP or SOP will be created to prevent or mitigate the re-occurrence.

The Township expects that the processes it has described, both in this document and its associated procedures, will change and evolve over time as the QMS matures.

Uncontrolled when printed Page 53 of 56



Document Number: QMS SYS-OP PLAN

Revision History

Version	Date	Reviewer	Approver	Notes/Changes from Previous Version
v1	October 23, 2009	Angela Cullen	Dean McDonald	Initial document version.
v2	October 12, 2012	April Kennedy	Angela Cullen	QMS review, update sections 3, 6, 8, 9, 13, and 15
v3	October 29, 2013	Angela Cullen	Angela Cullen	QMS review update sections 3, 6, 9, 10, 13, and 15. Check all formatting throughout document.
v4	September 8, 2015	Angela Cullen	Angela Cullen	QMS review. Update sections 6, 8, 13 and 15
v5	July 26 2016	Angela Cullen	Angela Cullen	QMS review, removal of redundant information and/or revision of sections 1, 3, 6, 7, 8, 11, 13, 15, 21
v6	October 1, 2019	Angela Cullen	Angela Cullen	QMS review, updated all sections to adhere to Drinking Water Quality Management Standard 2.0; updated to include expansion to Alexandria Drinking Water System.
v7	November 10, 2019	Angela Cullen	Angela Cullen	QMS Review after internal audit, minor changes to ensure 2.0 conformances.
v8	November 24, 2022	Angela Cullen	Angela Cullen	QMS Review minor updates to all sections and procedures

Uncontrolled when printed Page 54 of 56

Document Number: QMS SYS-OP PLAN

List of Appendices

Appendix A- Standard Procedures			
Appendix #	QMS Reference	Document Title	
A1	QMS SYS-P1	QMS Document Control Procedure	
A2	QMS SYS-P2	QMS Records Control Procedure	
А3	QMS SYS-P3	QMS Review and Provision of Infrastructure Procedure	
A4	QMS SYS-P4	QMS Infrastructure Maintenance, Rehabilitation and Renewal Procedure	
A 5	QMS SYS-P5	QMS Sampling, Testing and Monitoring Procedure	
А6	QMS SYS-P6	QMS Measurement and Recording Equipment Calibration and Maintenance Procedure	
A7	QMS SYS-P7	QMS Essential Supplies and Services Procedure	
A8	QMS SYS-P8	QMS Risk Assessment Procedure	
A 9	QMS SYS-P9	QMS Communications Procedure	
A10	QMS SYS-P10	QMS Emergency Management Procedure	
A11	QMS SYS-P11	QMS Internal Audit Procedure	
A12	QMS SYS-P12	QMS Management Review Procedure	
A13	QMS SYS-P13	QMS Commitment and Endorsement Procedure	
A14	QMS SYS-P14	QMS Preventative and Corrective Actions Procedure	
		Appendix B- Critical Control Point Procedures	
Appendix #	QMS Reference	Document Title	
B1	QMS 0P-P1	Coagulant Dosing System Failure CCP Procedure	
B2	QMS OP-P2	Polymer Dosing System Failure CCP Procedure	
В3	QMS OP-P3	Alexandria WTP Primary Disinfection Failure CCP Procedure	
В4	QMS OP-P4	Alexandria WTP Primary Disinfection Monitoring Equipment CCP Procedure	
B5	QMS OP-P5	Distribution Combined Chlorine Residual CPP Procedure	
В6	QMS OP-P6	Glen Robertson Secondary Disinfection CCP Procedure	
В7	QMS OP-P7	Glen Robertson WTP Primary Disinfection CCP Procedure	
В8	QMS OP-P8	Combined Chlorine Residual Boosting CCP Procedure	

Uncontrolled when printed Page 55 of 56

The Township of North Glengarry

Drinking Water Quality Management System

Document Title: DWQMS Operational Plan 2.0 Document Number: QMS SYS-OP PLAN

Appendix C- Risk Assessment Outcomes			
Appendix #	QMS Reference	Document Title	
C1	QMS SYS-F4A	Comprehensive Risk Assessment Outcomes – Alexandria	
C2	QMS SYS-F4G	Comprehensive Risk Assessment Outcomes – Glen Robertson	
	Арр	endix D- Essential Services and Supplies Listings	
Appendix #	QMS Reference	Document Title	
D1	QMS SYS-T12	Essential Suppliers Listing	
D2	QMS SYS-T13	Emergency Contact and Essential Services Listing	
D3	QMS SYS-T14	Minimum Inventory Listing	
	Appendix E- Sampling, Testing and Monitoring Listings		
Appendix #	QMS Reference	Document Title	
E1	QMS SYS-T11A	QMS Alexandria Sampling, Testing and Monitoring Table	
E2	QMS SYS-T11G	QMS Glen Robertson Sampling, Testing and Monitoring Table	
		Appendix F- Maintenance Summaries	
Appendix #	QMS Reference	Document Title	
F1	QMS SYS-T10A	QMS Alexandria Maintenance Summary Table	
F1	QMS SYS-T10G	QMS Glen Robertson Maintenance Summary Table	
Appendix G- By-law Listing			
Appendix #	QMS Reference	Document Title	
G1	QMS SYS-E1	QMS Commitment and Endorsement Sign Off	
G2	BYLAW 15-2021	The Township of North Glengarry Procurement Policy	

Uncontrolled when printed Page 56 of 56